


Eiland is as practical as it is beautiful. With a subtle, sophisticated look, this collection will compliment a variety of spaces. Ideally suited for commercial applications, it features low-maintenance, durable materials. This versatile collection is the perfect compliment to Nette, Koral, and Salino collections. Eiland also pairs well with our wood collections to create a modern, mixed material look.



ABOVE: Eiland 45" and 63" Dining Tables with Aluminum Armchairs (New). TOP RIGHT: Eiland 63" Dining Table with Mocha Composite Cord Arm and Side Chairs. BOTTOM RIGHT: Eiland 45" Dining Table with Aluminum Armchairs.









ABOVE TOP: Eiland 36" and 63" Dining Tables with Mocha Composite Cord Arm and Side Chairs. ABOVE BOTTOM: Eiland 63" Dining Table with Mocha Composite Cord Arm and Side Chairs. RIGHT: Eiland Chaises (New) with Composite Sling in Bellows.

DETAILS: EILAND PAGES 76-77, COMPOSITE SLING PAGE 99








ABOVE TOP LEFT: Eiland Mocha Composite Cord Club Chair with Cushion in Sunbrella® Performance Fabric. ABOVE TOP RIGHT: Eiland Aluminum Armchair. ABOVE BOTTOM: Eiland Mocha Composite Cord Loveseat with Cushion in Pepper Olefin. TOP RIGHT: Eiland Mocha Composite Cord Loveseats and Club Chairs with Cushions in Pepper Olefin and Eiland Occasional Tables. BOTTOM RIGHT: Eiland Mocha Composite Cord Bar Chairs (New) and 36" Bar Tables.







FEATURES:

- The open weave of the composite cord allows air to flow through, creating a lightweight seating solution that stays put in the windiest of conditions.
- Welded aluminum construction with stainless steel hardware.
- Powder-coated aluminum is durable and lightweight.
- The rust-proof nature of the frame offers high quality and
- Composite cord is PVC coated polyester thread woven into a
- Leg end caps provide protection against marring and scratching of surfaces.
- · Counter height stool and table meet ADA requirements.



Chairs, Loveseat, Sofa, and chaise lounge stack for convenient storage.



Aluminum, Composite Cord, Composite Sling

FINISHES

Carbon (Powder Coat Aluminum), Mocha (Composite Cord), Ninja (Sling)

CUSHIONS*

Page 97-98



Page 99

LIFESTYLES Pages 22-27



EDCHC (NEW) Stacking aluminum armchair Chair pad available*

width 23" depth 23.5" height 35" seat height 17"

10 lbs. assembled



EDCHT112 Stacking armchair Chair pad available*

width 23.25" depth 24" height 33.5" seat height 17.75"

8 lbs. assembled



EDSCT112 Stacking side chair Chair pad available*

width 17.75" depth 24" height 33.5" seat height 18"

7 lbs. assembled



EDBSTT112 (NEW) Bar stool

Chair pad available*

width 20.25" depth 22.5" height 40.75" seat height 30.5"

11 lbs. assembled



EDCSTT112 (NEW)

Counter stool Chair pad available*

width 20.25" depth 21.25" height 28.25" seat height 22.75"

10.5 lbs. assembled



EDCCT112 Stacking club chair Cushion recommended*

width 26.5" depth 25.25" height 30" seat height 15.25"

15 lbs. assembled



EDLST112 Stacking loveseat Cushion recommended*

width 47.25" depth 26.75" height 30" seat height 15.25"

24 lbs. assembled



EDALT106 (NEW) Armless chaise lounge

width 28.5" depth 80.5" height 43.25" seat height 15"

25 lbs. assembled



ED36TAC 36" Square dining table (seats 2-4)

width 36" depth 36' height 29.75"

39 lbs. assembled

- no umbrella hole



ED45TAC 45" Square dining table (seats 4)

width 45" depth 45 height 29.75"

53 lbs. assembled

- includes 2" (50mm) umbrella hole



ED63TAC 63" Rectangular dining table (seats 6)

width 63" depth 45 height 29.75"

71.5 lbs. assembled

- includes 2" (50mm) umbrella hole

Dining and occasional tables coordinate with the Nette, Koral, and Salino collections. Pair with Mera or Siena collections to create a layered, mix-material look.

45" Square counter height table meets ADA requirements.



ED36BRC (NEW) 36" Square bar table (seats 2-4)

width 36" depth 36" height 41"

42 lbs. assembled

- no umbrella hole



ED45CTC (NEW)

width 45" depth 45"

52.5 lbs. assembled

- includes 2" (50mm) umbrella hole



45" Square counter height table (seats 2-4)

height 34"



Powder Coat CARBON



Composite Cord MOCHA



Solution-Dyed Olefin PEPPER



Composite Sling NINJA SEE PAGE 99 FOR ADDITIONAL COLORS



EDTAC Coffee table

width 42" depth 26" height 14"

27 lbs. assembled



EDETC End table

width 16"

depth 16" height 19"

10.5 lbs. assembled



58



FRAME





Carbon





Sparkle Flint



Cedar



Oyster


Chalk SEAT/BACK





















Composite Cord Mocha

CUSHIONS

Titanium







COM/SOF*